AFL Community Football Documents Portal

Work Instructions

The AFL Community Football Documents Portal provides Community Football Clubs with a secure platform that enables club to safely upload documents required for clubs to comply with the AFL NSW/ACT Player Payment rules.

- Each club will be provided single Log-in access to the Portal.
- The portal is accessed using a current PlayHQ account Log-in and password details.
- A club will only be able to see, and lodge documents relevant to their club.
- It is important that the access to the portal remains solely with the owner of the Log-in email. These details can be updated by contacting your League Manager.

Table of Contents

1.	Getting Started	. 1
2.	Logging In.	.2
3.	Viewing Documents.	.2
4.	Sorting Documents.	.3
5.	Filtering Documents.	.3
	Searching Documents.	
7.	Page Navigation.	.3
	User Account.	
9.	Uploading Documents.	.4
10.	Deleting Files.	.7
11.	User Maintenance.	.7

1. Getting Started

- **a.** If you don't already have a PlayHQ account, please visit <u>https://www.playhq.com/signup</u> and register for an account.
- **b.** Provide your PlayHQ Log-in email address to your League Manager. They will set-up/update your clubs Portal access and will notify you when your access is available.

2. Logging In.

Visit Login - AFLContracts and log-in using your PlayHQ credentials.

	AFL Community Document Portal	Documents
Login		
Email		
Email		
Password		
Password		
Sign in Forget Password?		

- a. If you receive an error message "**No permission**" please contact your League Manager to ensure your PlayHQ account has access to the AFL Community Football Documents Portal.
- **b.** If you receive an error message **"No PHQ account"** please confirm you are using the correct PlayHQ account to log-in or try **Forgot Password** option.

3. Viewing Documents.

Once you have successfully logged into the Portal, your default view will be the Document homepage. This enables you to view all documents that have been uploaded for your Club.

		AFL Commu	inity Document Portal	Documents			
+ Add new	document						
All doc type	es 🗸 All cl	ubs 🗸 All sea	sons 👻 <u>Clear Filte</u>	<u>ers</u>	Sear	ch:	
Season 1	Date Uploaded	Document Type	League	Club	Document Name	Description	
2021	28/10/2021 3:42:10 AM	Player Declaration	Yarra Junior Football	Fitzroy JFC (Yarra Junior	Lorem_ipsum_design.svg.png	Tony Locket	±
2021	28/10/2021 3:57:00 AM	Player Declaration	Yarra Junior Football	Fitzroy JFC (Yarra Junior	TEST DOCUMENT.docx	Nicky Winmar	±
2021	28/10/2021 3:59:02 AM	APP Budget	Yarra Junior Football	Fitzroy JFC (Yarra Junior	test budget 2021.xlsx		±
2021	28/10/2021 4:00:18 AM	Warning Letter	Yarra Junior Football	Fitzroy JFC (Yarra Junior	TEST DOCUMENT.docx	Mark Jackson	*
2021	28/10/2021 4:00:40 AM	Deregistration Letter	Yarra Junior Football	Fitzroy JFC (Yarra Junior	TEST DOCUMENT.docx	Robbie Muir	±
2021	28/10/2021 11:17:44 PM	Non-Declared Player Statement	Yarra Junior Football	Fitzroy JFC (Yarra Junior	TEST DOCUMENT.docx	Trevor Barker	±
2022	28/10/2021 3:59:51 AM	APP Budget	Yarra Junior Football	Fitzroy JFC (Yarra Junior	test budget 2022.xlsx		±
2022	2/12/2021 5:35:31 AM	Player Declaration	Yarra Junior Football	Fitzroy JFC (Yarra Junior	TEST DOCUMENT.docx	Barry Breen	±
2022	2/12/2021 5:40:19 AM	Player Declaration	Yarra Junior Football	Fitzroy JFC (Yarra Junior	TEST DOCUMENT.docx	Mark Jackman	±
2022	2/12/2021 5:45:15 AM	Player Declaration	Yarra Junior Football	Fitzroy JFC (Yarra Junior	AFL Club & League Document	Jack Riewoldt	±
			SI	now 25 🗸 entries	1-10 of 10	Previous 1 N	lext

© 2021 - AFLContracts

- a. For each document you can see detailed information including the season, date uploaded, document type, the Club and League they relate to, the document name, and descriptive information about each document (e.g. player name).
- b. You can view any document by clicking the blue download icon 🙏 the far right.

4. Sorting Documents.

You can click any column name (e.g., Season, Date Uploaded or Document Type) to sort documents based on that column. Clicking the column name again will reverse the sort-order for that column.

5. Filtering Documents.

Across the top of the screen are drop-down lists that you can use to filter the documents based on document type, season, or Club (in the case when you have access to documents relating to multiple clubs).

All doc types	~	All clubs	~	All seasons 💊	 <u>Clear Filte</u> 	rs
Season 1	Date Uploaded	1 Docume	nt Type	All seasons 2022	e î↓	Clu
2022	2/12/2021 5:45:1	5 AM Player De	eclaration	2021 2020	unior Football	Fitz
2022	2/12/2021 5:40:1	9 AM Player De	eclaration	Yarra	a Junior Football	Fitz

- a. Select the drop down and choose the option from the available list to filter.
- b. You can filter by multiple options at the same time (eg Document Type and Season).
- c. To remove filters, click on the 'Clear Filters' option next to the drop-down lists.

6. Searching Documents.

You can search for any document using the search box in the top right. This will search for the text you enter in any field including document name, document description, Club name, League name, document type or season, and display only documents that match that search criteria.

Search:	

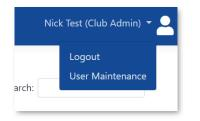
7. Page Navigation.

You can use the drop-down at the footer of the page to select how many documents are displayed on each page. If you have multiple pages of documents, you can use the page navigation in the bottom right to move to the next or previous page or select a specific page number to view.

Show	25	\sim	entries	1-10 of 10	Previous	1	Next	
								_

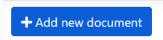
8. User Account.

Clicking on the arrow next to your name in the top right will allow you to log-out of the Community Document portal, or access the User maintenance menu (see section 11)



9. Uploading Documents.

a. Clicking on the Add New Document button in the top left will launch the document upload widget.



The document upload widget allows you to provide details of each document you are uploading to ensure it is stored correctly and only available to the authorised league representatives.

Upload Document			×		
Document Type 😧	Player Declaration				
League	Yarra Junior F	ootball League (YJFL)	~		
Club	Camberwell J	FC	~		
Season	2021		~		
Document	Choose File	No file chosen	Remove		
	Click "Choose F	ile" or drag and drop your file 😧			
Description	Please enter t	he player name			
			li		
Upload					

b. Start by selecting the type of document you are uploading by selecting it from the **Document Type** dropdown.

Document Type 🕖 Player Declaration 🗸

Supported document types are:

- Player Declaration
- Non-Declared Player Statement
- APP Budget Forecast
- APP Budget Actual

c. Specify the League who should have access to the document by selecting them from the League drop down. If your club is only participating in one League, you will only have one League to select from.

League	AFL Canberra	~

d. Specify the **Club** the document relates to by selecting it from the Club dropdown. Only clubs who you have permission to access and participate in the League you have selected will be available to select from the drop-down list.

Club	ADFA Rams	~

e. Select the Season the document relates to from the Season dropdown list.

Season	2023	~	I.

f. Either drag and drop the File (Document) from your local computer or attached device (e.g. a USB) on the document upload widget or click the Choose File button to launch a pop-up window that will allow you to select the document you wish to upload.

Document	Choose File	No file chosen	Remove
	Click "Choose F	ile" or drag and drop your file 🚱	

The following file formats can be uploaded to the Portal: **Excel**, **Word**, **PDF** and image files such as **jpeg**.

· → · ↑ 🖡 > TI	is PC > Documents > codeware > AFL >	~ Ū	✓ Search AFL	
organize • New fold	er		E •	(
📕 Wix 🔨	Name	Date modified	Туре	
OneDrive - Person	🖷 AFL Community Document Portal - User Guide.docx	7/12/2021 12:19 PM	Microsoft Word Docu	
This DC	AFL Club & League Document Portal - Hosting Services v3.docx	6/12/2021 11:36 AM	Microsoft Word Docu	
This PC	test actual 2021.xlsx	28/10/2021 2:58 PM	Microsoft Excel Work	
3D Objects	🔯 test actual 2022.xlsx	28/10/2021 2:58 PM	Microsoft Excel Work	
Desktop	🔯 test budget 2022.xlsx	28/10/2021 2:58 PM	Microsoft Excel Work	
Documents	🖻 test budget 2021.xlsx	28/10/2021 2:57 PM	Microsoft Excel Work	
🖶 Downloads	TEST DOCUMENT.docx	26/10/2021 3:04 PM	Microsoft Word Docu	
Music	AFL Club & League Document Portal - Hosting and Support Services.docx	21/10/2021 8:46 PM	Microsoft Word Docu	
Pictures	OFL Club & League Document Portal - Hosting and Support Services.pdf	21/10/2021 8:10 PM	Chrome HTML Docu	
Videos	Agreement - AFL Document Portal Hosting & Support (Sept 2021) v2.docx	27/09/2021 4:36 PM	Microsoft Word Docu	
🛀 OS (C:)	AFL Docs - Digital Services Agreement (September 2021).docx	15/09/2021 4:42 PM	Microsoft Word Docu	
¥ 05 (c.)	<			
File na	ne: test actual 2021.xlsx	~	Custom Files (*.pdf;*.doc;*.docx	

g. You can now add a **Description** to help identify the document for future reference (e.g. player name for a declaration). The description is defaulted to the document name, however this can be edited or updated as required.

Description	Please enter the player name	
		_1

h. Once all drop down options are filled out, the file is selected and a document description is added, you can click Upload to add the document to the AFL Community Football Document portal.

Upload

i. If a drop down is not selected or you have not included a description, an error message will appear highlighting the missing information.

Upload Document		\times
Document Type 🚱	Player Declaration	√ ~
League	SANFL Juniors	 ✓
Club	Fitzroy Junior Football Club	 ✓ ~
Season	2021	 ✓
Document	Choose File test actual 2021.xlsx	Remove
	Click "Choose File" or drag and drop your file 🚱	
Description	Please enter the player name	()
	Please provide a description.	1
Upload		

j. In addition, if more than one document is uploaded of the exact same file size using the same document type, league, club, season and description – a warning will appear that you may be uploading a duplicate. This can be overridden if you wish by ticking the "allow duplicate" option.

pload Document				×
There is already a do check 'Allow Duplica	and the second	same size & filename for this c	lub. If this is OK	please
ocument Type 😧	Player Declaration			 ✓
eague	Yarra Junior Footbal	Yarra Junior Football League (YJFL)		 ✓
lub	Fitzroy JFC (Yarra Ju	Fitzroy JFC (Yarra Junior Football League (YJFL))		
eason	2022			 ✓
ocument	Choose File TEST	DOCUMENT.docx	✓	Remove
	Click "Choose File" or	drag and drop your file 😧		
scription	Mark Jackman			~
Jpload	 Allow duplicate 			//,

- **k.** Once you have successfully uploaded a document, you will be returned to the Document homepage.
- I. If you wish to upload additional documents, click on the blue "+ Add New Document" button to relaunch the document upload widget.

All of your previous selections (Document type, League, Club, Season) will be remembered from the last document you uploaded. This is to make it a quicker process if you wish to upload multiple Player Declarations – that is, you only need to select the different files and update the document Description each time.

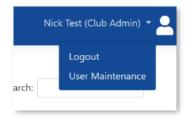
10. Deleting Files.

Only League Managers can delete files.

If you upload an incorrect document, please contact your League Manager to request the document to be deleted.

11. User Maintenance.

Clicking on the arrow next to your name in the top right corner will allow you to access the User Maintenance menu.



- a. The User Maintenance screen allows you to see which Users have access to your Club details within the Portal.
- **b.** Clicking on the blue Edit user icon will allow you to see the specific access that user has. (Note: only State, Country Region or Competition Managers can edit or add user access.)
- c. Clicking on the blue delete user icon 2 will allow you to remove that users access to your Club in the AFL Community Football Documents Portal. For example, if you wish to remove users at the end of season when club roles change.
- d. Adding user access to your Clubs document portal needs to be requested via your League Manager (see Section 1).
- e. Click on **Documents** in the top header to return to the Document homepage.

